

### **Key Features**











### **K2 - Standard equipment**

Available in Diesel

### **Exterior design & features**

- » 17" Alloys
- » Continental Tyres
- » Spare Steel Wheel
- » Body Coloured Door Handles & Mirrors
- » Silver Painted Front Bumper & Door Garnish
- » Black 'Diamond' Mesh Radiator Grille
- » Silver Painted Rear Skid Plate
- » Electrically Folding, Adjustable & Heated Door Mirrors with Indicators Lights
- » Roof Rails
- » Tinted Glass (Front Windows & Windshield)
- » Tinted Glass (Rear Windows & Tailgate)
- » All-round Electric Windows

### Lighting

- » LED Headlights with Low & High Projection
- » LED Daytime Running Lights
- » Rear Combination Lights (LED & Bulb)
- » LED Position Lights
- » Front Fog Lamps
- » Rear Fog Lamps
- » LED High Mounted Brake Light

### Interior, seating & steering

- » Black Premium Cloth Seat Upholstery
- » Metallic Finish Interior Door Handles
- » Remote Folding Rear Seats
- » 40:20:40 Split Rear Folding Seats
- » ISOFIX Child Seat Top Tethers & Anchor Fixings Outer Rear Seats
- » Artificial Leather Wrapped Steering Wheel

### Multimedia & information

- » 12.3" Curved Touchscreen Navigation
- » Telematics System with Kia Connect
- » 4.2" Integrated LCD Driver Display Screen
- » Multi-device Bluetooth® Connection with Voice Recognition & Music Streaming
- » Apple CarPlay™ and Android Auto™ with Voice Control
- » 6 Speaker Audio System
- » Trip Computer Distance, Fuel Consumption, Average Speed
- » Front USB Charge Port & 12V Socket in Centre Console

### Securit

- » Driver Controlled Central Door Locking
- » Remote Central Door Locking with Fold-away Key
- » Visible Vehicle Identification Number (VIN)
- » Door Deadlocks
- » Interior Door Lock/Unlock Function
- » Child Safety Rear Door Locks
- » Speed Sensing Auto Door Locking

### **Driver Assistance**

- » Forward Collision Avoidance Assist (FCA) - City/Pedestrian/Cyclist
- » Lane Keep Assist System (LKAS)
- » Lane Follow Assist (LFA)
- » Parking Distance Warning Sensors (Reverse and Forward)
- » Reversing Camera System with Dynamic Guidelines
- » Cruise Control & Speed Limiter
- » High Beam Assist (HBA)
- » Auto-dimming Rear-view Mirror
- » Low Washer Fluid Warning
- » Rain Sensing Front Wipers
- » Tyre Pressure Monitoring System (TPMS)
- » Manual Speed Limit Assist (MSLA)
- » Intelligent Speed Limit Assist (ISLA)
- » Driver Attention Warning (DAW)
- » Electronic Parking Brake (EPB) With Auto Hold Function

- » Dual-zone Automatic Air Conditioning
- » Automatic Window Defog System

### Active Safety System

Ventilation

- » Anti-Lock Braking System (ABS) with Electronic Brakeforce Distribution (FBS)
- » Electronic Stability Control (ESC) with Downhill Brake Control (DBC)
- » Hill-Start Assist Control (HAC)
- » Emergency Stop Signalling (ESS)
- » Trailer Stability Assist (TSA)
- » Multi-Collision Brake (MCB)

### Passive safety

- » Twin Front Airbags
- » Twin Front Side Airbags
- » Twin Curtain Airbags with Roll-over Sensor
- » All-round 3-point Seatbelts
- » Read Door Child Locks
- » Height Adjustable Front Seatbelts





### **K3 - Additional equipment**

Available in Diesel

#### **Exterior features**

- » 18" Alloys
- » Continental Tyres
- » Privacy Glass (Rear Windows & Tailgate)
- » All-round Electric Windows with Driver's Auto Up/Down & Safety Function

### Lighting

- » LED Front Fog Lights
- » LED Rear Combination Lights

### Interior, seating & steering

- » Leather Seats
- » Driver Power Adjusted Seat with Lumbar Support
- » Front Passenger Power Adjusted Seat
- » Heated Front Seats
- » Ventilated Front Seats (K3 only)
- » Heated Steering Wheel

#### Multimedia & information

- » Rear USB Charger Ports X2
- » Multi-touch display







### **Special Edition - Additional equipment**

Available in Hybrid & Plug-in Hybrid

#### **Exterior design & features**

- » 18" Alloys HEV
- » 19" Black Alloys PHEV
- » Continental Tyres HEV
- » Michelin Tyres PHEV
- » Dark Matt Chrome Coated Front Bumper & Door Garnish
- » High Gloss Black 'Diamond' Mesh Radiator Grille
- » Dark Chrome Painted Rear Skid Plate
- » Gloss Black Roof Rails
- » Gloss Black Door Mirrors

### Lighting

» Full LED Rear Tail Lights

### Interior, seating & steering

- » Suede & Artificial Leather Seats
- » Heated Rear Seats
- » Ambient Mood Lighting
- » High Gloss Centre Fascia
- » Shift by Wire Rotary Dial Forward, Reverse, Par

### Multimedia & information

» 12.3" Curved Driver Display Screen


### Security

» Engine Start/Stop Button with Smart Entry System

### **Driver Assistance**

- » Forward Collision Avoidance Assist (FCA) - Turning
- » Navigation Based Smart Cruise Control with Stop & Go Functionality
- » Highway Driving Assist (HDA)





### **GT-line - Additional equipment**

Available in Diesel Mild-Hybrid

### Exterior design & features

- » 19" GT-line Alloys
- » Body Colour Front Bumper & Door Garnish
- » High Gloss Black 'Diamond' Mesh GTline Radiator Grille
   » Chrome Coated Front & Rear Skid
- > Chrome Coated Front & Rear Ski Plate
- » Gloss Black Door Mirrors
- » Panoramic Sunroof (Electric One-Touch with Safety Function)

### Interior, seating & steering

- » Suede & Pressed Faux Leather Seat Upholstery
- » Aluminium Pattern Finish to Center Fascia and Door Garnish
- » D-Shaped Perforated Leather Wrapped Steering Wheel

#### Multimedia & information

» Wireless Mobile Phone Charger

### **Driver Assistance**

» Smart Power Tailgate with Adjustable Height







## Technical specifications

	'SE HEV'	'SE PHEV'	'K2 / K3'	'GT-line'
Engine				
	1.6 T-GDi HEV 2WD	1.6 T-GDi PHEV 4WD	1.6 CRDi Diesel 2WD	1.6 CRDi MHEV Diesel 2WD
Drivetrain				
Cubic capacity	1,598	1,598	1,598	1,598
Max. power, ps at rpm	230 / 5500	265 / 5500	115 / 4000	136 / 4000
Max. torquer, Nm at rpm	350/ 1500-4500	350/ 1500-4500	280/ 1500-2750	320/ 2000-2250
6 speed Manual	-	-	•	•
6 speed Automatic	•	•	-	-
Gear Ratios				
1st	4.639	4.639	3.769	3.769
2nd	2.826	2.826	2.040	2.040
3rd	1.841	1.841	1.294	1.294
4th	1.386	1.386	0.951	0.951
5th	1.000	1.000	0.723	0.723
6th	0.772	0.772	0.569	0.569
Reverse	3.385	3.385	3.583	3.583
Final Gear Ratio	3.320	3.368	4.333	4.467
Suspension & Tyres				
Front suspension	McPherson	McPherson	McPherson	McPherson
Rear suspension	Multi-Link	Multi-Link	Multi-Link	Multi-Link
17" tyres	-	-	215/65R17	-
18" tyres	235/55R18	-	235/55R18	-
19" tyres	-	235/50R19	-	235/50R19
Fuel				
Fuel Type	Petrol HEV	Petrol PHEV	Diesel	Diesel
Fuel tank capacity, litres	52	42	54	54
Selective Catalytic Reduction (SCR)	-		•	•
SCR tank capacity, litres	-	-	10	10

# Technical specifications

	'SE HEV'	'SE PHEV'	'K2 / K3'	'GT-line'
Engine				
<u> </u>	1.6 T-GDi HEV 2WD	1.6 T-GDi PHEV 4WD	1.6 CRDi Diesel 2WD	1.6 CRDi MHEV Diesel 2WD
Battery				
•	1.49kWh Li-ion poly-	13.8kWh Li-ion		
Battery	mer battery	polymer battery	-	
Hybrid Type	TMED	TMED	-	LIPB
Electric Range EV Mode (km)	-	65	=	-
Drive Motor Max Power(kW)	44.2	66.9	-	12.5
Capacity (Ah)	5.5	38.3	-	9.7
Nominal Voltage (V)	270	360	-	45
Battery Weight (kg)	37.5	140	-	12
Battery Position	Under rear seat	Under Cabin Area	-	-
Charging				
	-	AC single-phase	-	-
3-pin AC Emergency Charger		charging up to		
		2.3kW		
3-pin AC Emergency Charge Time (2.3kW)	-	5hrs 45mins (10% → 100%)	-	-
		AC single-phase		
Type 2 AC Charger	-	charging up to	-	-
Type 2 No charger		7.2kW		
Type 2 AC Charge Time (7.2kW)	-	1hrs 45mins (10% → 100%)	-	-
		(1070 10070)		
Charging Cables				
Type 2 to Type 2 charger (5m cable length)	-	•	-	-
WLTP Fuel Consumption, Emissions And Performance Informationd				
Maximum speed (km/h)	193	191	175	180
Acceleration 0-100km/h (seconds)	8	8.2	12.1	11.4
Fuel Consumption - Low (I/100km)	5.9	-	6.2/ 6.4	5.5
Fuel Consumption - Medium (I/100km)	4.8	-	5.3/ 5.3	4.9
Fuel Consumption - High (I/100km)	4.9	-	4.6/ 4.7	4.3
Fuel Consumption - Extra High (I/100km)	6.9	-	5.8/ 5.8	5.6
Fuel Consumption - Combined (I/100km)	5.7	-	5.4/ 5.4	5.0
Fuel Consumption - Wighted Combined (I/100km)	-	1.2	-	-
Regulated Emission Standard	Euro-6e	Euro-6e	Euro-6e	Euro-6e
Carbon Dioxide (CO <sup>2</sup> ) Emissions (g/km)	129	27	141/ 142	133
Electric Energy Consumption, Weighted (Wh/km)	-	185	-	-
		18.5	-	-
Electric Energy Consumption, Weighted (kWh/100km)				
Electric Energy Consumption, Weighted (kWh/100km) Electric Range , EAER Weighted (km)		65		



The Sportage



The Sportage

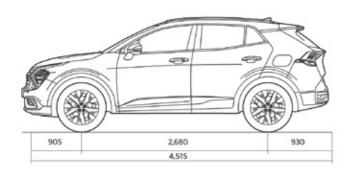
Please note that whilst every care has been taken to ensure that these specifications are current and correct, occasionally specification changes occur that may not be reflected in this document. Please check in the showroom and with your dealer that your chosen model has your required specification.

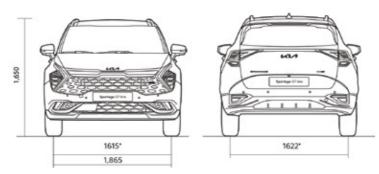
Please note that whilst every care has been taken to ensure that these specifications are current and correct, occasionally specification changes occur that may not be reflected in this document. Please check in the showroom and with your dealer that your chosen model has your required specification.

(•) standard on trim (-) not available on trim SR - Sunroof OPT - Optional AE - Anniversary Edition

### Technical specifications

<u> </u>	<u> </u>	"CE DUE\"	'W2 / W2'	/CT line of
	'SE HEV'	'SE PHEV'	'K2 / K3'	'GT-line'
Dimensions, Weight & Capacity				
Length (mm)	4,515	4,515	4,515	4,515
Width (mm)	1,865	1,865	1,865	1,865
Height (mm)	1,650	1,650	1,650	1,650
Wheelbase (mm)	2,680	2,680	2,680	2,680
Overhang front / rear (mm)	905 / 930	905 / 930	905 / 930	905 / 930
Head room first row / second row	1,008 / 998	1,008 / 998	1,008 / 998	1,008 / 998
Shoulder room first row / second row	1,461 / 1,414	1,461 / 1,414	1,461 / 1,414	1,461 / 1,414
Leg room first row / second row	1,052 / 996	1,052 / 996	1,052 / 996	1,052 / 996
Gross vehicle weight limit (kg)	2,175	2,415	2,110	2,145
Kerb weight (kg)	1,689	1,949	1,603 / 1,630	1,668
Gross train weight (kg)	3,825	3,625	4,060	4,095
Maximum braked trailer weight (kg)	1,650	1,350	1,950	1,950
Maximum un-braked trailer weight (kg)	750	750	750	750
Maximum tow ball weight (kg)	100	100	100	100
Luggage compartment capacity, rear seats upright, litres	587	540	526	526
Luggage compartment capacity, rear seats folded, litres	1,776	1,715	1,715	1,715





"with 18" (18" not applicable on Plug-in Hybrid)

## **Model Comparison**

#### **EXTERIOR BODY COLOURS**



Casa White Deluxe White Pearl



Lunar Silver (K2, K3, GT-line)



Yuka Steel Grey



Penta Metal (K2, K3, AE, GT-line)



(K2, K3, AE, GT-line)

(K2, K3)\*\*



(K3 P/HEV, AE, GT-line)

(K2, K3, GT-line)



Orange Fusion (GT-line)



(SE - Anniversary Edition)

### INTERIOR TRIM



K2 - Black Premium Cloth Seat Upholstery



K3 - Black Artificial Leather Seats



Special Edition - Suede & Leather Seats

### WHEEL DESIGN



GT-line - Suede & Pressed Faux Leather Seat Upholstery



17" Alloys



18" Alloys



SE HEV -18" Alloys



SE PHEV -19" Alloys







GT-line -19" Alloy



Please note that whilst every care has been taken to ensure that these specifications are current and correct, occasionally specification changes occur that may not be reflected in this document. Please check in the showroom and with your dealer that your chosen model has your required specification.

Please note that whilst every care has been taken to ensure that these specifications are current and correct, occasionally specification changes occur that may not be reflected in this document. Please check in the showroom and with your dealer that your chosen model has your required specification. Images are for illustrative purposes only and may not be to Irish specification.

Movement that inspires



#### \*The Kia 7-year warranty

Max. 150,000 km vehicle warranty. Valid in all EU member states (plus Norway, Switzerland, Iceland and Gibraltar). Deviations according to the valid guarantee conditions, e.g. for paint and equipment, subject to local terms and conditions.

Every care has been taken to ensure the information published in this brochure is correct at time of going to press. Kia Ireland may change heir product offering at any time. Pictures shown are for illustrative purposes and may feature equipment not on sale in Ireland. Detailed Irish expecifications can be found on our website. Please check with your dealer that your chosen model has your required specification.

#### 7-YEAR BATTERY WARRANTY

When you switch to a Kia Electric (EV), Hybrid Electric (HEV) or Plug-in Hybrid (PHEV), it's good to know that our batteries are built to have a long life\*. That's why at Kia we are happy to offer you a 7-year warranty either from initial registration or 150,000 km whichever comes first. Even for our low voltage (48 V and 12 V) batteries in Kia Mild-Hybrid electric vehicles (MHEVs), our warranty covers you for a period of 2 years from initial registration regardless of mileage. All of which means you can simply enjoy the experience of driving our eco-friendly range, every day for years to come.

\* Kia high voltage lithium-ion battery units are built to have a long life. For EVs and PHEVs only, Kia guarantees a 70% capacity of the battery. Capacity reduction of the battery in HEV and MHEV is not covered by the warranty. To minimise possible capacity reduction, consult the Owner's Manual. Find more information about Kia warranty at Kia. com.

### KIA SERVICE PLAN

Our Kia Service Plan means looking after your new Kia is a piece of cake. To keep your new Kia running like new, it must be serviced every year. Now imagine having all the servicing that your new Kia will need for the next two to five years sorted and paid for, in advance or monthly, and at a competitive price. Introducing Kia Service Plan, the easy way to look after your new Kia, and protect your 7-year warranty.

### KIACREDIT.IE

Kia Ireland has teamed up with Bank of Ireland Finance to offer Kia customers affordable HP and PCP finance packages across the entire Kia range. Your local Kia Dealer will explain in detail the options available. For indicative costs, log on to our finance calculator at kiacredit.ie.

# Created for complete peace of mind.

### 7-YEAR VEHICLE WARRANTY

Every Kia benefits from a 7-year/ 150,000 km new car warranty (up to 3 years unlimited; from 4 years 150,000 km) This bumper-to-bumper warranty is free and transferable to subsequent owners, provided the car is regularly maintained in accordance with the servicing schedule.

All information and specifications are correct at the time of printing and are subject to change without notification. However some of the models and features shown in this brochure may vary from the models and equipment available here in Ireland. Please consult with your dealer to ensure that the vehicle you order has the specification you require. Due to the limits of the printing process, the car body colours shown may differ slightly from actual colours.

Kia Ireland, Unit A8 Calmount Park, Calmount Road, Dublin 12, Ireland

